Technical sheet:

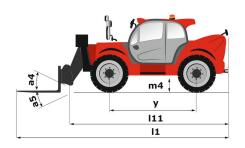
MT 1440



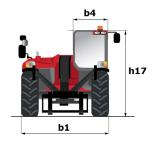


	MT 1440 - Created on 9 March 2022 at 16.45.1
Capacities	Metric
Max. capacity	4000 kg
Max. lifting height	13.53 m
Max. outreach	9.46 m
Breakout force with bucket	7895 daN
Weight and dimensions	
Overall length to carriage	l11 6.13 m
Overall width	b1 2.37 m
Overall height	h17 2.45 m
Wheelbase	y 3.07 m
Ground clearance	m4 0.37 m
Overall cab width	b4 0.89 m
Tilt-up angle	a4 12 °
Tilt-down angle	a5 114°
External turning radius (over tyres)	Wa1 3.97 m
Unladen weight (with forks)	10940 kg
Tyres type	Pneumatic
Standard tyres	Alliance 400/80 - 24 - 162A8
Forks length / width / section	I / e / s 1200 mm x 125 mm / 50 mm
Performances	
Lifting	15.90 s
Lowering	12.10 s
Extension	17.10 s
Retraction	12.70 s
Crowd	4.30 s
Dump	3.90 s
Engine	
Engine brand	Perkins
Engine norm	Stage IV / Tier 4 Final
Engine model	854F-E34TAN
Number of cylinders / Capacity of cylinders	4 - 3400 cm ³
.C. Engine power rating - Power (kW)	100 Hp / 75 kW
Max. torque / Engine rotation	430 Nm @ 1400 rpm
Drawbar pull (Laden)	8090 daN
Transmission	0090 daiv
Transmission type	Torque Converter
Number of gears (forward / reverse)	4 / 4
Max. travel speed	24.90 km/h
Parking brake	Automatic parking brake
Service brake	Oil-immersed multi-discs braking on front & rear a
	On-infinersed muni-discs blaking on none & real a
Hydraulics	Coornimp
Hydraulic pump type	Gear pump
Hydraulic flow / Pressure	170 l/min / 270 Bar
Fank capacities	7.01
Engine oil	7.501
Hydraulic oil	1351
Fuel tank	1401
DEF tank capacity	21.60
Noise and vibration	70.10
Noise at driving position (LpA)	78 dB
Noise to environment (LwA)	103 dB
/ibration on hands/arms	< 2.50 m/s ²
Miscellaneous	
Steering wheels (front / rear)	2/2
Orive wheels (front / rear)	2/2
Safety / Safety cab homologation	Standard EN 15000 / ROPS - FOPS cab (level 2
Controls	JSM

MT 1440 - Dimensional drawing

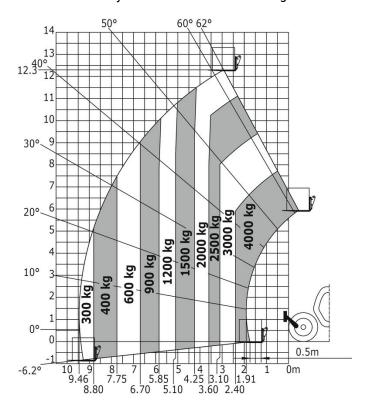




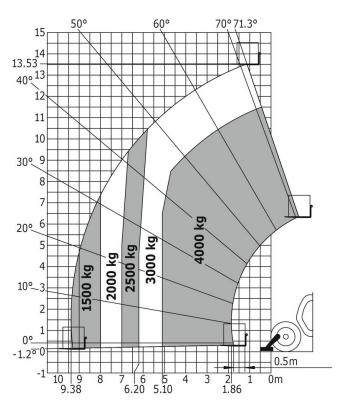


MT 1440 - Load chart

Machine on tyres with forks - with levelling Metric



Machine on stabilizers with forks Metric







Siège Social 430 rue de l'Aubinière - 44150 Ancenis Cedex - France Tel: +33(0)2 40 09 10 11 - Fax: +33 (0)2 40 09 10 97 www.manitou.com



This brochure describes versions and configuration options for Manitou products which may be fitted with different equipment. The equipment described in this brochure may be standard, optional or not available depending on version. Manitou reserves the right to change the specifications shown and described at any time and without prior warning. The manufacturer is not liable for the specifications given. For more information, contact your Manitou dealer. Non-contractual document. Product descriptions may differ from actual products. List of specifications is not comprehensive. The logos and visual identity of the company are the property of Manitou and may not be used without authorisation. All rights reserved. The photos and diagrams contained in thisbrochure are provided for information only.

MANITOU BF SA - Limited company with board of directors - Share capital: 39,668,399 euros - 857 802 508 RCS Nantes